


taking you straight into Ipswich in style



to times, routes & tickets from two convenient car parks

> Temporary Times from 10th Jan 2022



# welcome to park&ride

No matter why you're heading into town, parking has never been easier than with park & ride.

Simply choose your most convenient car park, catch the frequent, fast, direct bus service and decide which town centre stop is best for you.

Our modern buses are fitted with comfy real leather seats with head rests and plenty of room for legs and bags. They've got space for buggies and a wheelchair and you can even stay connected with free wifi on board.



So whether you're going to work, enjoying a day at the shops, having lunch with friends or exploring an event at Christchurch Park or The Waterfront, park & ride is the best way straight into Ipswich, in style.





# simple park & ride fares...

Pay the driver of the bus with your contactless card or cash or pay less with an mticket on your smartphone

	all <b>day</b>		after 12 & Saturdays	
	pay on <b>the bus</b>	pay on <b>mTicket</b>	pay on <b>the bus</b>	pay on <b>mTicket</b>
Adult	£ <b>3</b> .20	£ <b>3</b>	£ <b>2</b> 50	£ <b>2</b> 30
Young Person 5-19	£2.20	£2	£ <b>1</b> .70	£ <b>1</b> .50
High5 Group up to 5 - max 2 adults	£ <b>5</b> .50	£ <b>5</b>	£ <b>4</b> .50	£ <b>4</b>
Concession Passes	<b>£</b> 170 all	day specia	al fare	

You can buy these great value park & ride tickets when you start your journey at either car park. At any other stops, our normal Ipswich Zone fares will apply. You'll find more details on our website.

Ipswich zone Adult	pay on the bus	payon mTicket £4.80	for travel on all our buses in the whole Ipswich area - check our website to see how far you can go.
Young Person 5-19	£3.80	£ <b>3</b> .60	now laryou carryo.
High5 Group up to 5 - max 2 adults	£ <b>8</b> .50	£ <b>8</b>	

#### go cashless...

Buy an **mTicket** on the **First Bus App** or pay with **contactless** on the bus








#### regular traveller?

We've got a great range of longer term tickets available for a week, ten days, a month or more - there's full details on the back pages.

#### overloaded?

All our tickets are valid for unlimited travel on park & ride buses all day so you can pop back to your car whenever you want.



Once the main bus service has finished, we run late buses every hour back to the Martlesham Car Park - ideal for a meal out or to see a show - there's full details on the timetable pages.

## buses from London Road Park & Ride towards the town centre

# returning from the town centre Major's Corner Ipswich Regent

Public Sector Campus West End Rd Willie Building Eriars St Head St

8 mins 11 mins 13 mins

24 mins

approx. off-peak journey times

Willis Bulluli 19 Friais St
Revolution/Buttermarket Dogs I
Ipswich Hospital

Saturday

### Monday - Friday

	•	•	
0700	1715		0720
0720	1735		0740
0740	1755		0800
0755	1815		0820
0815	1835		0840
0835	1850		0900
0855			0915
0915			0935
0935			0955
0955			then
1015			15
1035			35
1055			55

1815 1835 1850

1615 1635 1655

15

35

55

#### Temporary Times from 10th Jan 2022





...when you buy your ticket on your mobile with our FREE mTicket app

or pay with **contactless** 

No more fumbling for change or dashing to the cash machine. Simply tap and go!



London Road Park & Ride

19 mins

Temporary Times

from 10th Jan 2022

approx. off-peak journey time

Monday - Friday Saturday

0720		0740
0740		0800
0800		0820
0820		0840
0840		0905
0905		0925
0925		0945
0945		then

05 25 45

1705

1825

1845

1905

buses also leave from

Ipswich Hospital Tower Ramparts Bus Stn Stand EE Museum Street

Fire Station Princes Street

about 9 mins earlier about 2 mins later about 4 mins later about 8 mins later

Photos courtesy of: @lpswich Vision, @Martin Pettitt (via Flickr CC Licence), @Martin Cooper (via Flickr CC Licence), ©Nick Rowland (via Flickr CC Licence), ©D3Images/Freepik, ©Chevanon/Freepik, ©mrsiraphol/Freepik



there's a more detailed map of the town centre bus stops on the back pages

and towards London Road P&R

 buses from London Road P&R and towards Martlesham P&R

Martlesham P&R up to every **5** minutes

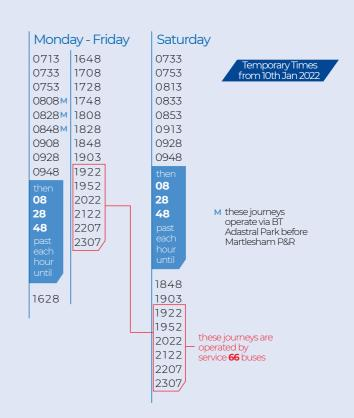
# buses from Martlesham Park & Ride towards the town centre

# returning from the town centre Revolution/Buttermarket Dogs Head St

Ipswich Hospital	11 mins	
Major's Corner Ipswich Regent	20 mins	approx.
Tower Ramparts Bus Station	22 mins	off-peak journey
Museum Street	24 mins	times
Princes Street Fire Station	28 mins	

Ipswich Hospital	11 mins	approx.
Martlesham Park & Ride	23 mins	times

Princes Street Fire Station			28 MINS
	Monday - Friday	Saturday	
	0700	0720	/ <del></del>
	0720	0740	Temporary Times from 10th Jan 2022
	0740	0800	1101111041194112922
	0800	0820	
	0820	0845	
	0845	0905	
	0905	0925	
	0925	0945	
	0945	then	
	then	05	
	05	25	
	25	45	
	45	past each	
	past each	hour	
	hour	until	
	until	1705	
	1705		
	1705	1725	
	1725	1725 1745	
	1725 1745	1725 1745 1805	
	1725 1745 1805	1725 1745 1805 1825	
	1725 1745	1725 1745 1805	





#### buses also leave from

Public Sector Campus West End Rd Willis Building Friars St Upper Brook Street Ipswich Hospital about 5 mins earlier about 2 mins earlier about 1 mins later about 11 mins later

# find your town centre bus stop







park&save

When you use park & ride for work, college or uni, or even for a regular trip to the shops, you'll save with one of our longer term tickets.

All the prices are shown in the table and below you'll find all the ways you can buy yours.

work, gular vith one et the

buy on <b>mTicket</b>	week	month	10 day	annual	First Unlimited monthly cost*
Adult	£ <b>13</b>	£ <b>45</b>	£ <b>25</b>	£ <b>450</b>	£ <b>43</b>
Young Person	<u>£</u> 9	£ <b>32</b>	£17.50	£320	Pay for your monthly ticket by direct debit.
Travel Shop	• £14/£10	<ul><li>£49/£35</li><li>£49/£35</li><li>£49/£35</li></ul>		• £470/£340	Sign up online and get your ticket delivered to your phone.
Endeavour Card eticket			• £26/£18	• £470/£340	/

Week, month, or annual tickets are all valid for unlimited travel on park & ride buses, whenever you want.

Our '10 day' tickets are packs of ten day tickets, bought in advance and activated for a days' travel whenever you want to use them.

You'll find more information on all of our tickets, and how to buy them on our website - ipswichparkandride.co.uk



\*when bought at the park & ride car parks only - see our website for details.



You can buy packs of 10 day tickets on Suffolk County Council's endeavour card... you'll find a link on our website



save even more on park & ride when your employer joins our **Commuter Travel Club**.

Find out how to join for **FREE** today at **firstbus.co.uk/ctclub** 





## from First **First EasternCounties**

#### for more information



FirstEasternCounties

Ipswich Travel Centre in Old Cattle Market Bus Station Monday - Friday 0830 - 1400 & 1450 - 1700

Traveline
www.traveline.info
0871 200 22 33

### or to get in touch

Customer Services 0345 646 0707 Monday - Friday 0700-1900 Weekends 0900-1700

Contact us at firstbus.co.uk/easterncounties

Important note: All fares, tickets, zones and other non-timetable information are correct as at 20/09/21 and are subject to change during the life of this booklet. Please check our website at firstbus.co.uk/easterncounties or ipswichparkandride.co.uk for up to date info.

working with

